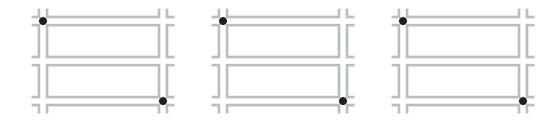
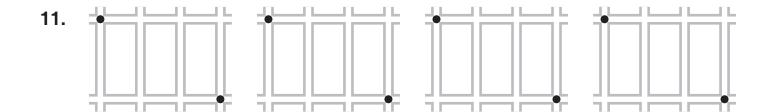
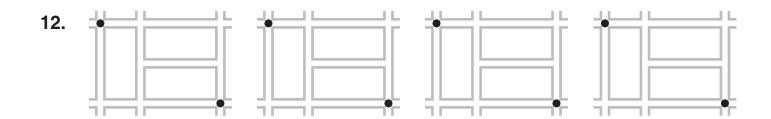
A **Taxi Path** connects two dots on a city grid. Starting at the dot in the top-left, the path can only go *down* or *right* to reach the dot in the bottom-right. The goal of a Taxi Path puzzle is to count the total number of possible paths on a given grid.

Use the extra diagrams below to help you count the number of Taxi Paths for the problems on pages 74-77 in Beast Academy 2D Practice.

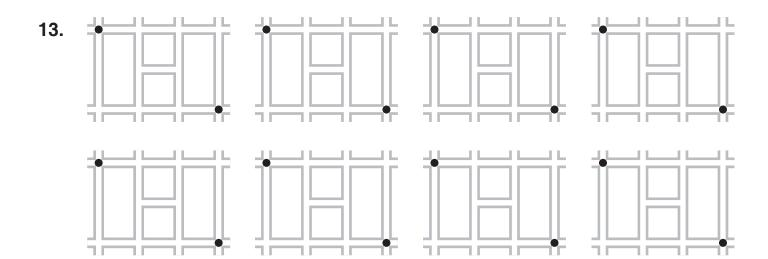
10.

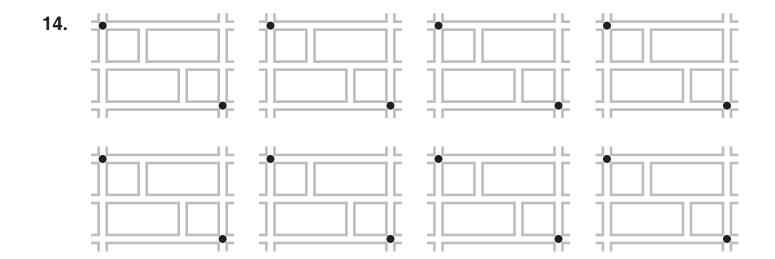






Use the diagrams below to help you count the number of Taxi Paths in each grid.





Use the diagrams below to help you count the number of Taxi Paths in each grid.

